PAPER • OPEN ACCESS

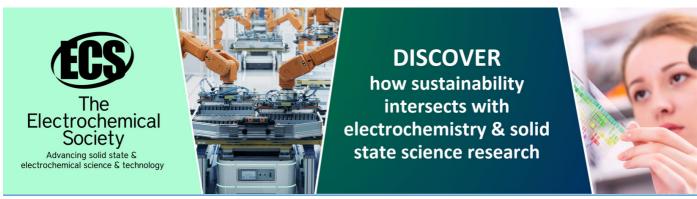
Conservation of *Diospyros* spp. in Purwodadi Botanic Garden, Indonesia with an outlook on carbon storage

To cite this article: R Rindyastuti 2021 IOP Conf. Ser.: Earth Environ. Sci. 724 012038

View the article online for updates and enhancements.

You may also like

- <u>Ebony (Diospyros celebica Bakh.)</u> <u>cultivation: A short review</u> Suhartati and D Alfaizin
- Ex situ Conservation of *Diospyros* spp. (Ebenaceae) in the Bogor Botanic Gardens, Indonesia
- I F Wanda, peniwidiyanti and A A Oksari
- Understanding Diospyros rumphii Bakh from North Sulawesi through Long-read sequences analysis using MinION Oxford Nanopore Technologies
- R A Salindeho, F G Dwiyanti, R Pratama et al



doi:10.1088/1755-1315/724/1/012038

Conservation of *Diospyros* spp. in Purwodadi Botanic Garden, Indonesia with an outlook on carbon storage

R Rindyastuti

Purwodadi Botanic Garden, Research Centre for Plant Conservation and Botanic Garden- Indonesian Institute of Sciences (LIPI), Jl. Raya Surabaya-Malang Km. 65 Purwodadi, Pasuruan, East Java, Indonesia 67163

Corresponding author: ride17@gmail.com

Abstract. Plant conservation was widely implemented to mitigate the global risk of high gas emissions with an important carbon capture ability in this industrial era. Therefore, recognizing and understanding plant species richness could contribute to various environmental problems in the future. Since 1955, Purwodadi Botanic Garden-LIPI (PBG), Indonesia, has been collecting *Diospyros* spp. (Ebenaceae). The purpose of this study were 1) to record the Diospyros spp. collection including endemic species and determine the taxonomical status of unidentified plants, and 2) discuss the carbon storage of Diospyros species. The study was conducted from May 2016 to February 2020. The method used in this study was morphological characterization to record plant collection, taxonomical literatures and herbarium specimens. Biomass was measured using non-destructive method. Plant reidentification resulted in 28 species with 6 new identified plant species i.e. D. pilosanthera var. Polyalthioides, D. perfida, D. diepenhorstii, D. amboinensis, D greshoffiana and D. pilosanthera. Only 0.07 % of the total recorded endemic and threatened species in Indonesia are collected in PBG. Diospyros species showed high biomass and could be promoted in revegetation programs based on carbon storage potentials. Conserving Diospyros is important for climate change mitigation success by implementing plant diversity for carbon capture.

1. Introduction

Diospyros (Ebenaceae) is a plant group that covers important species of ebony and persimmons. It has more than 500 species worldwide with great morphological diversity across Indo-pacific region [1][2]. It is a dioecious, medium-sized tree, rarely shrubs, mostly black and hard bole [3][4]. Diospyros spp. are distributed mainly in lowland tropics area with relatively wet climate to semi-dry climates, such as tropical rain forest and dipterocarp forest. In Malesian region, more than 170 species are described and revised. Most of them are distributed in Borneo with high diversity and endemicity [3][4][5]. In Indonesia, Diospyros are widely known as Ebony or "kayu hitam" because of its high wood quality. Many pharmacological studies reported that many species of Diospyros shows the effects on medicinal benefits such as antioxidant [6], antimicrobial [1] and antihyperglycemic [7]. D. kakii and D. discolor has edible fruits, while D. celebica and D. ebenum are important timber commodities. Because of high demand for its wood product, the population of D. celebica decrease significantly in its natural habitat which leads it categorized as Vulnerable (Vu) by IUCN and listed in Appendix II CITES.

Conserving plants was widely implemented in the global risk mitigation of high gas emissions by plant species' ability in carbon capture and storage [8]. Greenhouse gas emissions could be reduced by preventing forest destruction and restoring degraded areas through tree planting and ecosystem

Published under licence by IOP Publishing Ltd

Content from this work may be used under the terms of the Creative Commons Attribution 3.0 licence. Any further distribution of this work must maintain attribution to the author(s) and the title of the work, journal citation and DOI.

doi:10.1088/1755-1315/724/1/012038

restoration [9]. Furthermore, recognizing and understanding plant species richness could contribute to various environmental problems in the future.

Botanic garden is one of institution which developing plant conservation, research, tourism and botanic educations. Botanic garden displays plant species as a unit of ecosystems, which serving as repositories of plant materials for species reintroduction or land revegetations [10][11]. Purwodadi Botanic Garden (PBG), known as "Hortus Botanicus Purwodadiensis," is an ex-situ conservation institution designated to conserve plant species from lowland habitats. It was built in 1941 by a Dutch botanist, L.G.M. Baas Becking and was located in Pasuruan, East Java, at 300 meters above sea level (masl) with an area of 85 hectares.

Diospyros is a valuable and interesting collection in Indonesian Botanic Gardens because it is an important component of tropical lowland habitats. To increase *Diospyros* conservation's effectiveness, it is necessary to conduct a research on plant collections in botanic gardens. We conduct a study to record plant species of *Diospyros* spp. in PBG, determine the taxonomical status of unidentified plant collections and propose new collections addition.

2. Materials and method

2.1. Plant materials

Plant specimens used in this study were plant collection of *Diospyros* spp. (Ebenaceae) in Purwodadi Botanic Garden, Research Center for Plant Conservation and Botanic Gardens (Indonesian Institute of Sciences), Pasuruan, East Java, Indonesia.

2.2. Method

- 2.2.1. Plant identification. This study was conducted from May 2016 to February 2020. Plant collection catalog of PBG from 1955 to 2019 was used to record the species identity, origin of plant collections and the number of specimens. Species identifications were conducted by describing the morphological characters, including plant habit, stems, branches, leaves, inflorescences, male and female flowers, fruits and fruit calyx, using the descriptions by Bakhuizen [3][4], Soepadmo *et al.* [12] and herbarium collection in BO (Herbarium Bogoriense). To record the endemic species among plant collections, the literature study was conducted based on Bakhuizen [3][4].
- 2.2.2. *Biomass measurements*. Biomass was measured using an allometric method estimated from stem diameter at breast height of adult trees so-called DBH and trees height. Three replications were used in the measurement for *D. discolor*. Biomass was obtained by calculating using the formula of biomass [13] as follows:

Biomass (kg) =
$$0.122 \text{ (rD2H)}^{0.916}$$
 (1)

Where r = wood density; D = diameter (cm), and; H = plant height (m)

Comparison of biomass between *Diospyros* species and other plant species was conducted through literature study with similar measurements method and plant size (stem mass, in Kg/ha).

3. Result and discussion

3.1. Collection of diospyros spp.

Plant collection of *Diospyros* spp. consisted of 28 species, mostly collected from Java, with 33.65% (Figure 1). The specimens that originated from Kalimantan were in second place, with percentage of 26.9%. While the specimens from Maluku and Sulawesi were 17.3% and 18.3%, respectively. Less than 1% of specimens were collected from Papua. Only 2.88% of plant collections were obtained from other countries (Malaysia 1.92%, India and Siam 0.96%).

doi:10.1088/1755-1315/724/1/012038

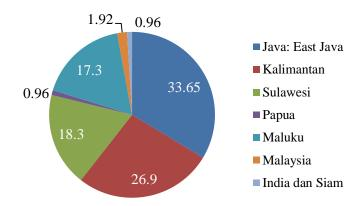


Figure 1. Percentage (%) of *Diospyros* spp. based on the specimen origin.

3.2. Plant collection identification

3.2.1. Diospyros pilosanthera. Local name is "Kayu arang." Synonim is D. polyalthioides, D. plicata Merr. and D. cubica Bakh. Tree to 35 m tall. Twigs slender, reddish-brown pubescent when young, drying greyish or blackish. Leaves chartaceous to coriaceous, bullate between veins, velvety yellow; oblong, elliptic, oblong-elliptic or oblong obovate, 7-25x2-9 cm, base cuneate, subcordate to slightly attenuate, margin entire, apex acute to acuminate, midrib sunken above, midrib prominent below with reddish densely pubescent, 10-17 pairs, inarching to form multiple anastomosing loops near leaf margin, intercostal venation prominent below and reticulate; petiole 0.5-1 cm long. Male inflorescence 1 cm long, each bearing 1-5. Female flowers with calyx divided into 4 valvate lobes, which large and plicate, wavy, yellow, much enlarge until 4 cm diam. Fruits 1-3, subsessile on 0.1-0.5 cm long stalks, green, globose to ovoid 2-2.5 cm diam, faintly vertically grooved, densely velvet when young, maturing velvety, apex blunt depressed with tips. Fruit calyx greatly accrescent; green, leafy, margin wavy, 4-5 lobes, lobes spreading and erect, 2 cm long, 1.5 wide, 2-3.5 cm diam., greatly enlarged until 4-6 cm diameter, veins faint. Distributions are in Peninsula Malaya, Sumatra, Java, Borneo to Philipines. Ecology is Hill's primary lowland forest under 1000 masl. It is valuable ebony. The fruits are edible. Variant of polyalthioides has larger fruit calyx than D. pilosanthera (enlarge until 6 cm in diameter with very wavy calyx lobes).

3.2.2. Diospyros perfida. Local name is "toeba api" (fish poison). Tree is tall to 25 meters. Twigs blackish and lenticelate. Leaves membranaceous, glabrous, oblong-elliptic, (7.5-)12-25x(2-)4.5-10 cm, base cuneate to slightly attenuate, margin entire, apex acuminate, midrib sunken above, bullate between veins, prominent below, drying blackish, lateral veins prominent below, 8-11 pairs, arching and diminishing toward leaf margin, intercoastal venation prominulous below, petiole 1 cm. Male inflorescence 0.5-0.8 cm long, each with 3 crowded flowers. Male flowers with calvx divided into 4 imbricate rounded lobes; corolla salverform, c. 0.7 cm long. Female inflorescences c. 0.3 cm long, each bearing 1-3 flowers. Female flowers with calyx divided into 4 imbricate ovate lobes. Fruits usually solitary, on c. 0.5 cm long stalks, depressed globose, to c. 5 cm diameter, not grooved, symmetric, woody, finely velvety when young, becoming glabrous with age. Fruit calvx accrescent, rugose, woody, initially cup-shaped with 4-5 valvate rounded lobes tightly clasping the lower three-quarters of the fruit, then half as the fruit enlarges and finally a shallow tray when the fruit is fully grown; during the enlargement, the calyx lobes are stretched so that they look valvate in fruit; veins invisible. It is endemic in Borneo. Its ecology is in lowland mixed dipterocarp forest. It is used as fish poison. This species was easily recognized by its woody and cup-shaped fruit calyx which clasping the whole fruits and continuously shortens with age [14].

doi:10.1088/1755-1315/724/1/012038




Figure 2. Six species of *Diospyros* spp. identified in PBG. A) *Diospyros pilosanthera* var. Polyalthioides. B) *Diospyros perfida* C) *Diospyros diepenhorstii* D) *Diospyros amboinensis* E) *Diospyros greshoffiana* F) *Diospyros pilosanthera*.

3.2.3. Diospyros diepenhorstii. It is found in Sumatra by H. Diepenhorst. Local name is "arang, buey" and synonym is D. Pyrifera. Tree 5 to 25 m tall, trunk straight, cylindric. Twigs brownish, glabrous, rugose, greeny when young. Leaves alternate, coriaceous, glabrous; oblong 13-55 x 4.5-17 cm, base rounded to subcordate, apex acute to acuminate; midrib sunken above, lateral veins prominent below, 8-15 pairs, arching and diminishing toward leaf margin; intercostal venation prominent below, laxly reticulate, petiole 0.5-2 cm long. Male inflorescence axiler or on branches, many flowers, female inflorescence on branches. Male flowers 1.5-1.65 cm long, yellowish-white to pinkish-white, outer corolla tube glabrous, apex inner curved, calyx and corolla glabrous to pubescent. Female flowers small, with calyx lobed 5-7, outer part is pubescence, inner side is glabrous. Fruits large, symmetric, obovate,

doi:10.1088/1755-1315/724/1/012038

apex concave, glabrous, bright, 6-10 cm long, 5-6 cm diameter, vertically ribbed, soft and yellow when mature, edible. Fruit calyx slightly accrescent, bright green, glabrous, 1.25-1.7 cm diameter, apex obtuse to rounded, 2 cm diameter. Distribution is in Peninsula Malaya, Sumatra, Borneo to Philipines. Its ecology is in lowland and hill mixed dipterocarp to lower montane forest, 1800 masl. Its fully riped fruits are edible. It can be easily identified mainly from the habit and very large leaves. This specimen is a male plant with glabrous calyx and corolla. These characters are additional to the previous description by Bakhuizen [3], which only recorded a specimen with densely pubescent calyx and corolla.

- 3.2.4. Diospyros amboinensis. A medium-sized tree up to 10 m, bark brown to dark brown, vertically cracked. Twigs hairy when young, glabrous with age. Leaves alternate, coriaceous to membranaceous, oblong, oblong-elliptic, ovoid-obovate, 15-32 cm long, 10-15 cm wide, margin undulate, apex acute, basally truncate to subcordate, upper smooth, bullate between veins, hairy on below surface, veins 11-17 pairs, intercostal veins reticulate, arching and joining to form intramarginal veins-loops near leaf margin, petiole 0.5-1.5 cm, twisted, midrib not sunken above prominent below, drying blackish. Female flowers 1-3, yellowish-white with densely white to yellowish pubescent calyx and corolla, 4-5 lobes, corolla salverform, 1.2-1.5 cm long, lobes apex acute and spreading, petiole 0.2-0.4 cm. Fruit 1-3, large, depressed globose to globose, 7-9 cm long, 8-11 cm in diameter, greeny-yellow and velvety yellow silvery hairs when young, easily removed hairs; green, yellow to orange, glabrous when mature, surface smooth, petiole 0.5-1 cm, subsessile. Fruit calyx accrescent, 3 cm in diameter, divided into 4-triangular lobes, 1.5 cm long, red-brown velvety, thin and leafy, apex acute to acuminate. Seed many 7-8. Distribution is by Mollucas. Its ecology is in lowland forests. This study's female flower characters are added to the previous "unknown" characters [3].
- 3.2.5. Diospyros greshoffiana. S.H. Koorders described it from plant collection in Manado collected by M. Greshoff). A medium-sized tree, 15-32 m, bole straight, rigid, lenticellate. Twigs reddish pubescent, then glabrous, sparse lenticellate. Leaves alternate, membranaceous, petiolate, oblong-elliptic to oblonglanceolate, base acute to obtuse-cuncata, apex obtuse-acuminate to obtuse, margin entire, 7-17 cm long, 3.5-5.5 cm wide, membranaceous, chartaceous to coriaceous, upper surface dark green, glabrous. Inflorescence axiller, cymose, reddish tomentose. Female inflorescence semi-pedunculate to subsessile, 1-5 flowers, reddish tomentose, and 0.5 cm long, which is at a depth of 0.3 cm wide. Female flowers 3-5 flowers, 4-5 -meri, white grayish, 0.6-0.8 cm long, tube with outer brownish pubescent, inner glabrous. Male flowers 1-5 flowers, 4-5-meri, tube with outer brownish pubescent 1.2-1.4 cm long, 0.4-0.5 cm diam., with calyx 0.8-0.9 cm long, lobe apex obtuse, green, reddish pubescent, 0.5-0.6 cm diam.. Fruits generally solitary, semi-pedunculate to subsessile, depressed globose with gray pubescent, 1.5-2 cm diam., 2-2.5 cm long. Fruit calyx flattened 4-5 lobes, 1-1.5 cm long, 1.5-2.5 cm diam., reddish or brown hairy on outer side, glabrous inner side, lobes ovate to triangular, narrowly marginate, lobes coriaceous. Distribution is in Celebes (Manado) and its ecology is in forest 500-700 masl. The entire leaf margin serves as additional characters that are not recorded before [3][4]. This species is close to D. javanica, with smaller and simpler fruit calyx.
- 3.2.6. Diospyros pilosanthera. Local name is "Kayu arang" and its synonim is D. plicata Merr., D. cubica Bakh. and D. Helferi. Tree to 35 m tall. Twigs slender, glabrous, drying greyish or blackish. Leaves coriaceous, not bullate between veins, glabrous, tends to dry black on both sides; elliptic, oblongelliptic or oblong obovate with 5-25 cm long and 2.5-10 cm wide, base cuneate to subcordate, margin not undulate, apex acute to acuminate, midrib not sunken above, lateral veins slightly prominent below, 10-15 pairs, inarching faintly to form multiple anastomosing loops near leaf margin, intercostal venation not prominent below and reticulate; petiole 0.5-1.5 cm long. Male inflorescence 1 cm long, bearing 1-5. Female flowers calyx 4-5 valvate lobes, margin plicate, slightly wavy, enlarge until 1.5 cm long and 3 cm in diameter. Fruits 1-3, subsessile on 0.5 cm long stalks or shorter, globose 1.8-2.5 cm diam, not ribbed, yellowish pubescent when young, maturing hairy, apex acute. Fruit calyx slightly accressent; green, lobes spreading, enlarged only to 2.5 cm diam., slightly wavy, veins faint. Distribution is in

doi:10.1088/1755-1315/724/1/012038

Borneo and Sulawesi. Ecology is in Hill primary lowland forest under 1000 masl. It is valuable ebony with a hard and large stem. *D. pilosanthera* covers many variants with wavy fruit calyx. The degree of calyx wave is one of characters that determines the varieties. This specimen was described as *D. pilosanthera* because of simpler wavy calyx, distinguishing it from *D. pilosanthera* var. Polyalthioides.

Table 1. The list of endemic species of *Diospyros* spp. (Ebenaceae) in Indonesia.

Region	Number of	Species	
Iava	Species	Diospyros sundaica Bakh	
Java Borneo	1 47	Diospyros sundaica Bakh. Diospyros alatella Konsterm., D. brainiana, D. britano- boornensis, D. clementium Bakh., D. cordata, D. crockerensis, D. densa, D. discocalyx, D. eucalyptifolia, D. euphlebia, D. ferox, D. fusiformis, D. graciliflora, D. hallieri Bakh., D. havilandii Bakh., D. keingauensis Ng, D. lunduensis Ng, D. muricata Bakh., D. neurosepala Bakh., D. oligantha Merr., D. parabuxifolia Ng, D. penibukanensis Bakh., D. plectosepala Hiern, D. puncticulosa Bakh., D. sulcata Kosterm., D. dajakensis Bakh., D. campanulata Bakh., D. soporifera Bakh., D. enderti Bakh., D. evena Bakh., D. elegantissima Bakh., D. paraoesi Bakh., D. tuberculata Bakh., D. poiensis Bakh., D. sororia Bakh. spec. Nova, D. durionoides Bakh., D. hackenbergii Diels., D. nemorosa Bakh., D. crassipes Bakh., D. sarawakana Bakh., D. bintulensis Konsterm., D. cylindrocarpa Kosterm., D. gigantocarpa Konsterm., D. longepedunculata Kosterm., D. nidus-avis Kosterm., D.	
C .	2	pulchrinervia Kosterm., D. turfosa Kosterm.,	
Sumatra	3	Diospyros minutiflora Bakh., D. brevicalyz Boerl. Et Kds. Ex Kds, D. bangkana Bakh.	
Celebes	5	Diospyros celebica Bakh., D. eburnea Bakh., spec. Nova, D. venenosa Bakh., D. greshoffiana Kds. Ex Bakh., D. rumphii Bakh.	
Lesser Sunda (Flores Island)	1	Diospyros schmutzii Kosterm.,	
Ambon or mollucas	2	Diospyros amboinensis Bakh., D. rostrata (Merr.) Bakh.	
Papua	12	Diospyros papuana Bakh., D. novoguinensis Bakh., D. sogoriensis Bakh., D. adiensis Konsterm., D. aifatensis Kosterm., D. alpina Konsterm., D. areolifolia Kosterm., D. benstonei Kosterm., D. malacothrix Kosterm., D. mollissima Kosterm., D. monticola Kosterm., D. sleumeri Kosterm.	

3.3. Identification key

- - b. Fruits small 2 cm diam(3)
- - b. Fruits calyx large and wavy(4)

3.4. Conservation of endemic species

To improve the botanical value of plant collection, the knowledge of endemic and threatened species is important [11][15]. Indonesia has high diversity and endemism of *Diospyros* spp. (Ebenaceae) (Table

doi:10.1088/1755-1315/724/1/012038

1). *D. sundaica* was reported to endemic to Java and Bali, while 3 species endemic to Sumatra. In Borneo, there are approximately 78 species and 42% (33 species) among them are endemic to Borneo, including the area of Borneo (Malaysia) [16]. While based on Bakhuizen [3][4], the total endemic species to Borneo is 47 species. Therefore Borneo is considered as the distribution center of *Diospyros* in Indonesia.

Diospyros of Eastern Indonesia (Celebes, Mollucas, Lesser Sunda Island and Papua) still lack investigation. There are 20 endemic species to this region. However, only three endemic species are collected by PBG (Table 2). Among many endemic species to Papua, none is collected by PBG.

Table 2. Endemic and threatened species of *Diospyros* spp. collected by PBG

No.	Species	Distribution	IUCN status
1.	Diospyros celebica Bakh.	Celebes	Vulnerable
2.	Diospyros ferruginescens Bakh.	Borneo	-
3.	Diospyros amboinensis Bakh.	Mollucas (Ambon)	-
4.	Diospyros perfida Bakh.	Borneo (South-East Borneo and Sabah)	-
5.	Diospyros gresshofiana Kds. Ex	Celebes	-
	Bakh.		

Only five endemic species of *Diospyros* were collected in PBG (Table 2). It is 0.07% (5 out of 71 species) of the total endemic and threatened *Diospyros* species in Indonesia. The collection should be improved by adding plant species in the garden by conducting field study throughout conservation areas (protection forests or national parks). Because the planting area is very limited (85 hectares, with 11,000 plant specimens), the additional species could be collected in the regional botanic gardens, which are developed by Indonesian government in all provinces to conserve local plants from 47 ecoregions [8][13].

3.5. Biomass of Diospyros spp.

Diospyros spp. is an important plant group in tropics and temperate ecosystems that showed carbon storage ecological services. The biomass of *Diospyros discolor* (stem mass, in kg/ha) were compared among the species and other woody plant based on Okonkwo and Okonkwo [6], Maunder *et al.* [15], Ng [16], Rindyastuti [17] (Table 3).

Table 3. Comparison of biomass among woody plant species

No.	Species name	Family	Biomass (kg/Ha)
1.	Diospyros discolor	Ebenaceae	68.65
2.	Diospyros mespiliformis	Ebenaceae	356.6
3.	Diospyros melanoxylon	Ebenaceae	78.65
4.	Diospyros montana	Ebenaceae	8.91
5.	Dillenia philipinensis	Dilleniaceae	29.47
6.	Dillenia serrata	Dilleniaceae	8.58
7.	Lagerstroemia parviflora	Lythraceae	76.22
8.	Dipterocarpus sp.	Dipterocarpaceae	145,180

D. discolor has higher biomass than two species of Dillenia. Two species of Diospyros has relatively higher biomass than other species such as Dillenia spp. and L. parviflora, however has lower biomass compared to large tree species Dipterocarpus sp. In addition, D. discolor has high Relative Growth Rate (RGR) but low Specific Leaf Area (SLA) which indicate that this species store high carbon but have low competitiveness [18]. The biomass of D. discolor indicated that the genera could be promoted in revegetation programs based on their carbon storage, therefore conserving this plant group benefits in supporting climate change mitigation.

doi:10.1088/1755-1315/724/1/012038

4. Conclusion

This study recorded 28 species with 6 new identified species of *Diospyros* spp. in PBG, indicating the need for plant collection addition and planting in regional botanic gardens. The study results showed the importance of conserving *Diospyros* species for climate change mitigation by implementing plant-for-carbon storage to reduce pollutant risk by rehabilitating degraded areas.

Acknowledgments

The author thanks to Francis S.P. Ng (researcher of Forest Research Institute Malaysia (FRIM)) and Destario Metusala (researcher of PBG) for valuable discussions and review in writing process.

References

- [1] Duangjai S, Wallnofer B, Samuel R, Munzinger J and Chase M 2006 Generic Delimitation and Relationships in Ebenaceae Sensu Lato: Evidence from Six Plastid DNA Region *American Journal of Botany* **93** 1808-27.
- [2] Walnofer B 2001 The Biology and Systematics of Ebenaceae: A Review *Ann. Naturhist. Mus. Wien.* **103** 418-512.
- [3] Bakhuizen van den Brink R C 1937 Revisio Ebenacearum Malayensium *Bulletin Jard. Bot. Buitenzorg* **3**.
- [4] Bakhuizen van den Brink R C 1938 Revisio Ebenacearum Malayensium *Bulletin Jard. Bot. Buitenzorg* **3.**
- [5] Zafriakma N, Masran N S, Ahmad D D, Nazli M I, Zakaria R, Karim M F A and Amaludin N A 2020 Preliminary study on tree species composition, diversity and biomass of *Dipterocarpus* and *Hopea* genera of Bukit Bakar Forest Eco Park, Machang, Kelantan *IOP Conf. Series:* Earth and Environmental Science **549.**
- [6] Okonkwo T J N and Okonkwo C J O 2009 Antioxidant Properties of *Diospyros preussi* (Ebenaceae Gurke) Seed Oil Tropical Journal of Pharmaceutical Research 8 551-55.
- [7] Jadhav J K, Masirkar V J and Deshmukh V N 2009 Antihyperglycemic effect of *Diospyros melanoxylon* (Roxb.) bark against Alloxan-induced diabetic rats *International Journal of PharmTech Research* **1** 196-200.
- [8] Quijas S, Scmid B, Balnavera B 2010 Plant diversity enhances provision of ecosystem service: A new synthesis *Basic Appl Ecol* **11** 585- 93.
- [9] Rindyastuti R, Rachmawati D, Sancayaningsih RP and Yulistyarini T 2018 Ecophysiological and growth characters of ten woody plant species in determining their carbon sequestration *Biodiversitas* **19** 580-89.
- [10] Akeroyd, J and Jackson P W 1995 A Handbook for Botanic Gardens on the Reintroduction of Plants to the Wild Richmon (United Kingdom) *Botanic Garden Conservation International*. Pp. 7-9.
 - Kostermans A J G H 1977 Notes on Asiatic, Pacific, and Australian *Diospyros. BLUMEA* 23: 449-47.
- [11] Chen J, Cannon C H and Hu H 2009 Tropical botanical gardens: at the in situ ecosystem management frontier. Special Issue: Plant science research in botanic gardens *Trends in Plant Science* **14** 584-89.
- [12] Soepadmo E, Saw L G and Chung R C K 2002 Tree Flora of Sabah and Sarawak. (free online from the publisher, lesser resolution scan PDF versions) Forest Research Institute Malaysia, Government of Malaysia pp: 29-100.
- [13] Hendrian 2010 Kebun Raya Danau Lait; Konservasi tumbuhan kawasan equator *Warta Kebun Raya* **10** 11-6.
- [14] Rindyastuti R and AU Maufiroh 2019 Fenologi, struktur dan produktifitas bunga dam buah tumbuhan endemic Kalimantan *Diospyros perfida* Bakh. *Prosiding Seminar Nasional Biologi "Inovasi Penelitian dan Pendidikan Biologi III (IP2B)* p: 228-36.

doi:10.1088/1755-1315/724/1/012038

- [15] Maunder M, Clubbe C, Hankamer C, Groves M 2002 Plant Conservation in the Tropics, perspectives and practice. Royal Botanic Gardens, Kew.
- [16] Ng F S P 2001 An overview of Diospyros of Borneo Flora Malesiana Bulletin 12 396-97.
- [17] Rindyastuti R 2017 Carbon storage of medium-sized tree: a case study on *Dillenia* collection in Purwodadi Botanic Garden *Journal of Biological Researches* **22** 74-80.
- [18] Rindyastuti R and Sancayaningsih R P. 2018. The Growth Strategies Analysis of Ten Woody Plant Species for Effective Revegetation *BIOTROPIA-The Southeast Asian Journal of Tropical Biology* **25** 43-55.