

The Bean Bag

A newsletter to promote communication among research scientists concerned with the systematics of the Leguminosae/Fabaceae

Issue 64, Year 2017

CONTENT	Page
Letter from the Editor	2
Reports of 2017 Happenings	3
Good to Know	7
A Look into 2018	8
Legume Shots of the Year	11
Legume Bibliography under the Spotlight	15
Publication News from the World of Legume Systematics	20





Letter from the Editor

Dear Bean Bag Fellow

I hope your 2018 has been wonderful so far!

Apologies for the delay in getting this issue to you. As you will see, this is another extra-large issue. The extension of the submission deadline seems to have done the trick! But then the BB webpage added an extra delay, as it is currently still unavailable. The Kew IT team is working on a new site that will be ready only in a few months. I will keep you posted.

A lot has been going on in 2017 in the legume world, not to forget that the new Leguminosae subfamily classification was published in the journal Taxon, as reported in the previous BB Newsletter 63.

This issue starts by remembering Mario Sousa, who many of the BB members have known personally, including myself. Afterwards, you will get to know everything on electronic access to data about Legumes. Then we will look forward into 2018, with the International Legume Conference in Sendai, Japan!

Several beautiful photographs of Brazilian legumes will delight you. Those of the Australian *Daviesia* flowers will precede one of the highlights from the world of legume publications. You will certainly note the highlight with the funny cartoon! Concluding, as always, you'll find the traditional (and long) list of legume bibliography.

As a reminder, the Bean Bag Newsletter is sent out through the BB Google Group, which is the only purpose of this google group. For correspondence about the BB, members are invited to email at <u>beanbag.kew@gmail.com</u>.

Finally, I am very grateful to Gwil Lewis and Leo Borges for their editorial assistance and to all contributors of this issue for sharing their news, insights, images and publication citations, making this probably one of the longest issues!

Thank you for your attention, and I will be back with news about the webpage. Kind regards,

Brigitte Marazzi

The Bean Bag Newsletter in the Web

The present and the most recent newsletters are made available for online download on the BB webpage, whereas issues 1-54 are found on the digital library: www.biodiversitylibrary.org/bibliography/122385#/summary

Visit our <u>Webpage</u> (unavailable), join us on <u>Google Group</u> or find us on <u>Facebook</u>!

REPORTS OF 2017 HAPPENINGS

MARIO SOUSA SÁNCHEZ (1940-2017)

Communicated by Lulu Rico, Royal Botanic Gardens, Kew




Mario Sousa in 2006 at the Instituto de Biología, UNAM. Photo courtesy of E.J. Lott.

Professor Mario Sousa Sánchez (b 19 Feb 1940, d 17 Jan 2017). Mario Sousa served at the Instituto de Biología (UNAM) for 52 years, where he began as an academic technician in 1964, fulfilling several responsibilities over the course of his long and devoted career: researcher, editor, and twice Head Curator of the National Herbarium of Mexico, among others. In 1989 during the 100th Anniversary of the National Herbarium (MEXU), UNAM (Universidad Nacional Autónoma de México), he was awarded a special Merit Medal for his dedication to MEXU; in 1993 he was recognized for his contributions to botanical knowledge of the Yucatan Peninsula: in 2010. he received the Botanical Merit Medal from Sociedad the Botánica de México; in 2011 was awarded a Botany Doctor Honoris Causa at of the Universidad Michoacana de San Nicolás de Hidalgo. Additionally, he was Honorary Research Curator at the, Missouri Botanical Garden Herbarium.

Sousa studied the vegetation regeneration of the Tuxtepec region in Oaxaca for his BSc thesis in the Facultad de Ciencias (UNAM), under the supervision of Prof. Faustino Miranda, obtaining his degree in 1963. He was part of the Dioscorea Commission which surveyed this plant genus, especially D. composita Hemsl., at that time recently discovered as a source of diosgenin and steroids for pharmaceutical research. He played a key role, together with Prof. A. Gómez-Pompa, in establishing 'Los Tuxtlas', the first tropical field station of UNAM. The station comprises 600 ha. donated in 1966 by arrangements with the Governmental Agriculture Department in Mexico. Los Tuxtlas remains an important forest reserve where many researchers and their students continue working. During his life he tirelessly carried on field work in Mexico and other Central despite American countries, various difficulties. Once in 1980, after returning from an expedition in Panama, he suffered a painful infection of the parasite Dematobia hominis L.f. Luckily, he was well attended and just scars of the larvae were left on his forearm and head.

During a study visit to Berkley, University of California, he made the acquaintance of Prof. Velva E. Rudd, who encouraged him to research the genus *Lonchocarpus* under the super-



vision of B.G. Schubert at University Harvard (1968-1972). Rudd and Schubert, both specialists the on Leguminosae, were his teachers, friends, and eventually advisers for several decades to both Mario and his students. In his long, and exceptionally dedicated career, he published important works on Legume taxonomy and diversity (Sousa 1993, 2001 a & b, Sousa & Delgado 1993, Lavin & Sousa 1995); as well as chapters for several books (Sousa et al. 2004, 2007, Sousa 2010) and described at least 159 species new to science within 29 genera, especially in the former tribe Lonchocarpinae and in the Millettieae (among some are Sousa & Peña de Sousa 1981, Sousa 2005, 2009); at least 32 taxa have been dedicated to him (Grether 2017, Rico & Grether 2017).

Returning to UNAM after his years at Harvard University, in 1975 he became Head Curator of MEXU; then, under his influence, the National Herbarium began a period of exponential growth. In five years it went from c. 80,000 specimens to more than 300,000, and in 1985, when he left his first period as Head MEXU Curator, had incorporated more than 400,000 specimens. In his capacity as Head Curator, Mario Sousa. with his characteristic diligence, raised the Herbario Nacional, MEXU, to international standards and saw it registered in Index Herbariorum. Under his direction during a second period as Head Curator (1994-2003), MEXU grew to more than one million specimens. He promoted intensive field work for specimen collections and exchange with other institutions, both national and international (see Dávila & German 1991), and obtained donations or purchased historical herbarium sets (Rico & Grether 2017).

During his administration, he acquired grants, outside the UNAM, aiming to make a bigger and better MEXU. He knew of the importance of ancillary collections, such as those of Asa Gray in the USA, and he formalized several

ancillary collections for which the Instituto de Biología was a repository, such as: pollen, photography slides, etc. Among those worth highlighting is the wood collection, started by F. Miranda in 1949, officially registered in Index Xylariorum; nowadays, two databases of this are available, one at CONABIO and the other in UNIBIO, at the Institute of Biology server (Lynch & Gasson, 2010). Another important collection is that of seeds and fruits. In 1974 Mario Sousa started to collect drift seeds and fruits along the coast of the States of Oaxaca and Veracruz. He knew the importance of these, the study of, but also for plant dispersal and biogeographical research. Sousa supported the growth of the departmental botany library bv increasing the exchange of materials, especially those regarding floras, nomenclature, taxonomy, and microfilms with the cooperation of the late librarians Raymundo García and Armando Butanda. He often said that without a library, it was not possible to have an Herbarium. He served as editor of the Boletín de la Sociedad Botánica de México (1973-1979) and the Anales del Instituto de Biología, UNAM (1993-1994), but his notable editorial most contribution was for the Flora Mesoamericana Project of which, in 1980, he was one of four founders along with Gerrit Davidse (Missouri Botanical Garden, USA), Arthur Chater and Christopher Humphries at the British Museum (Natural History, London).

In Sousa's office there is a cabinet full of published or draft papers on biographies and itineraries of major botanists because he realized as a student that many older herbarium specimens did not have complete collection data. To find the localities of plants of his interest, he researched botanist's diaries and built up itineraries, georeferencing the sites as much as possible by use of maps and gazetteers (Purata 1981, Sousa 1969, 1979).

In October 2015 he celebrated his 50 years' service in UNAM. During his tenure he supervised at least 23 theses, eight with honors and prizes given by the Sociedad Botánica de México (Rico & Grether 2017). He also will be remembered for his warm welcome to MEXU visitors and his frequent collaborations with botanists from other countries who shared his zeal for knowledge and appreciation of the flora of Mexico.

He spoke, although somewhat reluctantly, at many fora. His last in 2016, in a Symposium at the XX Mexican Botanical Congress, celebrating the 75th Anniversary of the Sociedad Botánica de México where he stressed the research impact of the 1960s "Commission of *Dioscorea*" in the knowledge of Mexican tropical rain forests. He also described to



III Congreso Mexicano de Botánica, 14 Oct 1966 - M. Sousa, A. Carter, F. Gonzalez Medrano and Mason (third, fourth and fifth left to right). Photo courtesy of the Archives of the Instituto de Biología, UNAM.

the younger generation what botany and plant exploration were like before GPS, lightweight clothing and other advances in field equipment. Furthermore, he brought to life Miranda's teaching, and anecdotes of his dear friends and colleagues.

He continued to study the genus *Lonchocarpus* and other

Legumes until his last working day in the 'Sala de Tipos' at MEXU, where he was a living treasure.

Mario Sousa will be remembered for his dedication and tireless effort, revealed in his fine sense of humor, patience, kindness, and more especially his open-minded attitude to the rest of the botanical world, an attitude of fair collaboration and cooperation.

Mario Sousa is survived by three sons from his first marriage, and by his second wife and devoted colleague, Gloria Andrade, and their two daughters.

LITERATURE CITED & OTHERS

- Dávila A., P.D. & Germán R., M.T. 1991. *Colecciones Biológicas Nacionales del Instituto de Biología. Herbario Nacional de México*. Universidad Nacional Autónoma de México, Instituto de Biología, México, D.F.
- Germán R., M.T. & Sousa S., M. 1980. Herbario Nacional de México – MEXU- Instituto de Biología, UNAM. 52 pp.
- Grether, R. 2017. Obituario Mario Sousa Sánchez, 1940-2017. Acta Botanica Mexicana 119: 25-32.

Lavin, M. & Sousa S., M. 1995. Phylogenetic systematics and biogeography of the tribe Robinieae. Systematic Botany Monographs 45: 1-165.

Lynch, A.H. & Gasson, P.E. 2010. Index Xylariorum 4.

- Purata V., S.E. 1981. *Las colecciones botánicas del hermano Arsène*. BSc Thesis, Faculty of Sciences, UNAM. 96 pp.
- Rico A., MdL & Grether, G. 2017. Mario Sousa Obituary. Taxon 66(6): 1507-1509 + -e-S[uplement]1-2
- Sousa S., M. 1969. Las colecciones botánicas de C.A. Purpus en México. Periodo 1898-1925. *Univ. California Publ. Bot.* 51: 1-36.
- Sousa S., M. 1979. Itinerario botánico de G. Andrieux en México. T*axon* 28: 97-12.

Sousa S., M. 1993. El Genero *Inga* (Leguminosae: Mimosoideae) Del Sur de México y Centroamérica, Estudio Previo. Para la Flora Mesoamericana. Ann. Missouri Bot. Garden, 80: 223-269.

Sousa S., M. 2001a. Lennea. In: Stevens, W. D., C. Ulloa, A. Pool and O. M. Montiel (eds.). Flora de Nicaragua. Monographs in Systematic Botany from the Missouri Botanical Garden 85: II p. 1017.

Sousa S., M. 2001b. Lonchocarpus. In: Stevens, W. D., C. Ulloa, A. Pool and O. M. Montiel (eds.). Flora de Nicaragua. Monographs in Systematic Botany from the Missouri Botanical Garden 85:II p. 1017-1028. Novon 15: 590-598.

Sousa S., M. 2005. Las especies del género *Lonchocarpus* (Leguminosae, Papilionoideae: Millettieae) para Bolivia.

- Sousa S., M. 2009. La Sect. Punctati del género Lonchocarpus (Leguminosae, Papilionoideae, Millettieae) para Mesoamérica. Novon 19: 239-255
- Sousa S., M. 2010. Centros de endemismo: las leguminosas (77-92). In: Ceballos, G., L. Martínez, A. García, E. Espinoza, J.B. Creel and R. Dirzo (eds.). Diversidad, amenazas y áreas prioritarias para la conservación de las Selvas Secas del Pacifico de México. Fondo de Cultura



Mario Sousa at the Institut für Allgemeine Botanik in Hamburg, Germany. Photo courtesy of the Archives of the Instituto de Biología, UNAM.

Económica y CONABIO. 594 Pp.

- Sousa S., M., Andrade, G. & Martínez S., E.M. 2007. Las Colecciones Botánicas de Faustino Miranda en al área Mesoamericana de México. In: Dosil Mancilla, F.J. Faustino Miranda. Una vida dedicada a la Botanica. Universidad Michoacana de San Nicolas de Hidalgo y Consejo Superior de Madrid, Morelia, Michoacán. 419 p.
- Sousa S., M. & Delgado S., A. 1993. Mexican Leguminosae: phytogeography, endemism, and origins. pp. 459-511. *In*: T. P. Ramamoorthy, R. Bye, A. Lot and J. Fa (eds.) *Biological Diversity of Mexico: origins and distribution*. Oxford Univ. Press, New York.
- Sousa S., M. & Peña de Sousa, M. 1981. New World Lonchocarpinae. In: R.M. Polhill & P.H. Raven (eds.) *Advances in Legume Systematics* 1: 261-282. Kew: Royal Botanic Gardens.
- Sousa S., M., R. Medina L., G. Andrade M. & MdL. Rico A. 2004. Leguminosae. *In*: García-Mendoza, A.J., M.J. Ordóñez & M. Briones-Salas (eds.). Biodiversidad de Oaxaca. Instituto de Biología, UNAM, Fondo Oaxaqueño para la Conservación de la Naturaleza.

GOOD TO KNOW

ACCESSING DATA ABOUT LEGUMES

Communicated by Bob Allkin and Gwil Lewis, Royal Botanic Gardens, Kew

Many of you may be wondering how to access data about Legumes. The sad truth is that there have been backward steps in recent years as well as some advances. We are frequently asked by colleagues to point them to the most appropriate available resources and this note is to summarise the situation from our perspective.



Legumes of The World Online

Species Checklists

The ILDIS (international Legume Database and Information Service) homepage at Reading appears no longer to be maintained and data searches are no longer possible. The ILDIS checklist data is however available through <u>Catalogue of Life</u>.

A convenient online publication of all the data classes stored in ILDIS is available <u>here</u> based on Version 10.38 of the database. You can search by taxonomy, geographical distribution, habitat, common name or descriptor (e.g. Habit, Climbing, Conservation, Lifespan etc.) as well as on use of the plant.

The World Checklist project is actively curating a checklist of all the seed plants including legumes. It contains accepted names, full synonymy and distribution data and is now complete for 98% of all legume species. The team are currently adding recently published legume species and ensuring that all 'autonyms' are included. Once the outcome is peer-reviewed it will be added to the World Checklist website. More than 95% of legume species data are nevertheless already visible through Kew's Plants of the World Online portal (POWO). Since POWO only includes those scientific names which have been explicitly linked to IPNI (International Plant Names Index), some synonymy and infraspecific taxa recorded in the World checklist database are, temporarily, missing from POWO although these will slowly come online.

The online version of Kew's "Legumes of the World" publication (illustrated accounts of all legume genera) is no longer available on Kew's website. One current initiative is to include the data from LOWO into Plants of the World Online and many of the images are already available. Sadly, however, there are no immediate plans to resurrect the LOWO interface which permitted collaborating legume authors to edit their own chapters or users to browse alternative phylogenetic taxonomies. Additional resources are required to resurrect the LOWO platform and to enable the legume community to maintain the generic accounts. Any group or institute interested in taking on responsibility for, developing or otherwise supporting the LOWO resource please contact Gwil Lewis.

PROGRESS REPORT ON ACACIA S.L. IN THE INDIAN SUBCONTINENT AND IN CHINA

Communicated by Bruce Maslin, W.A. Herbarium, Australia, and Singapore Botanic Gardens Herbarium

Revision of the Acacia sens. lat. flora of China* By B.R. Maslin, B.C. Ho, H. Sun and L. Bai.

This project has been in progress for the past 3 or 4 years and is nearing completion; we hope to finish towards the end of 2018. All 21 indigenous species of *Acacia* sens. lat. in China belong to the genus *Senegalia*; around half of these will be either described as new or will be new combinations in this work. The introduced species belong to the genera *Acacia* sens. str. (a number of which are significant commercial timber crops in southern China), *Acaciella* (very uncommon), *Senegalia* and *Vachellia*.

POLLEN IN MADAGASCAN MIMOSOID LEGUMES

Communicated by Hannah Banks Royal Botanic Gardens, Kew

Pollen and ecological correlations in Madagascar's mimosoid legumes - A project by MSc Student Shawn O'Donnell, with Hannah Banks (Primary supervisor) and Gwilym Lewis (Co-Supervisor), Royal Botanic Gardens, Kew.

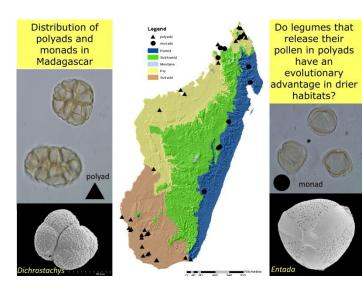
The mimosoid legumes are one of the few angiosperm groups that contain taxa that release pollen as polyads. Such pollen aggregations affect, or are affected by, several other aspects of reproductive biology and ecology, such as multi-ovulate ovaries and pollination efficiency. Banks et al. (2010) showed that in the Adenanthera group the number of pollen grains in polyads is closely correlated with the number of ovules in ovaries. These authors also showed that stigmatic morphology varied from widely crateriform in taxa that release monads, to narrowly porate and tubular in taxa that release polyads, with the width of these porate stigmas sufficient only to receive a single polyad. In combination, these traits imply an efficient pollination system in taxa that release polyads, in which full fertilisation of all ovules of a flower appears to require only a single pollination event. Preliminary data suggest that polyads in Madagascar's mimosoids may have evolved as adaptations to drier environments (please see figure), and/or in conjunction with ant-plant mutualisms. Many species have ant mutualisms, whereby ants provide defence against herbivory, and some studies show plants produce much more growth when ants are present compared with individuals where the ants are absent. However, the ants guard the plants so well that they can also interfere with pollinators during flowering. Willmer et al. (2009) showed that several species of the mimosoid genus Vachellia Wight & Arn in mixed-species acacia savannas in Kenya produce floral volatile organic compounds that deter ants from open flowers. Might caducous anther glands in

Annotated Checklist of *Senegalia* and *Vachellia* for the Indian subcontinent

By A.S. Deshpande, S. Krishnan, M.K. Janarthanam and B.R. Maslin

This Checklist is now completed and we are currently looking for a suitable place to publish. The Checklist complements the one I did for Southeast Asia and China in 2015 (Maslin, B.R. 2015. Synoptic overview of *Acacia* sensu lato (Leguminosae: Mimosoideae) in East and Southeast Asia. Gardens Bulletin Singapore 67: 231-250).

*Provisional title.



Madagascan mimosoids be involved with the production of ant- deterrent volatile organic compounds that maintain a narrow temporal window for pollination? Under such temporally constricted circumstances, pollen aggregation may provide a selective advantage, whereby one pollination event could provide enough pollen to fertilise all the ovules in the ovary. To test these hypotheses, we collected data on habitat, pollen, ovules, seeds, anther glands and extrafloral nectaries spanning all 14 genera of Madagascan mimosoids, and carried out statistical analyses. This project is currently being prepared for publication.

Literature cited

- Banks H, Himanen I, Lewis GP. 2010. Evolution of pollen, stigmas and ovule numbers at the caesalpinioid-mimosoid interface (Fabaceae). *Bot J Linn Soc* 162: 594-615.
- Willmer PG, Nuttman CV, Raine NE, Stone GN, Pattrick JG, Henson K, Stillman P, McIlroy L, Potts SG, Knudsen JT. 2009. Floral volatiles controlling ant behaviour. *Funct Ecol* 23: 888-900.



VII INTERNATIONAL LEGUME CONFERENCE SENDAI, JAPAN AUGUST 29 - SEPTEMBER 2





Communicated by Tadashi Kajita Chairperson, 7ILC Organizing Conference

It is our pleasure to announce the Seventh International Legume Conference (7ILC) to be held in Sendai, Japan, August 29-September 2, 2018. Sendai is the largest city in the northeast part of Japan and known as "City of Trees". At the seaside, Matsushima bay is known as one of the most beautiful viewpoints in Japan.

The theme for the conference is "Legume Systematics for the Next Generation". The conference program will be structured to cover various topics such as Systematics, Evolution, Genetics and Genomics, Legume-bacteria symbiosis, and Agriculture.

The organizing committee is gearing up for an exciting and informative conference program including plenary lectures, symposia on a variety of topics, poster presentations and various programs for participants from all over the world. We welcome in particular the participation of young researchers and students.

The webpage for the conference is at <u>http://7ilc.info</u> Please follow the updates in the website.

Important dates in 2018: FEBRUARY 25: Deadline for **Early bird registration** MAY 31: Deadline for **Abstract submission**

Please mark the dates in your calendar and start preparing your fabulous talk. We are looking forward to welcoming you in Sendai, Japan!

Photo (top) courtesy of Kun Qian. Photos (middle, bottom): commons.wikimedia.org

A LOOK INTO 2018

A MORPHOLOGICAL ENSEMBLE – PART 2

Communicated by Leonardo Borges on behalf of the Legume Phylogeny Working Group

2017 was a good year for Legume Systematics. We got a new classification for the Leguminosae and many articles were published, including a large number of new species and genera. We were also waiting for a previously announced issue on Legume Morphology in the Botanical Journal of the Linnean Society and we now know it is almost finished and ready to come out in the first half of 2018. This selection of papers is going to be a good addition to our knowledge on legume morphology, but there is still a lot to discover and understand. We are looking forward to this year bringing good opportunities for us to engage in collaborative efforts to study the diverse phenotype of the Leguminosae, particularly in the context of the upcoming 7 ILC, in Japan.





The last ILA Conference was held in 2015 in Milan, Italy.

XV INTERNATIONAL LUPIN CONFERENCE JOINTLY WITH THE INTERNATIONAL TARWI CONGRESS COCHABAMBA, BOLIVIA MARCH 18-21, 2019.

Communicated by Ana M. Planchuelo, member of the International Lupin Association Board and the Scientific Organizing Committee

The International Lupin Conference is organized by the International Lupin Association (ILA) and since the 1st ILA Conference in Cuzco, Perú in 1980, until now the meetings are traditional conventions for scientists, researchers, breeders, farmers, industrial manufacturers, University professors, technicians and students around the world to share the experience and the expertise in all fields related to the genus *Lupinus*.

The ILA Conference and the Tarwi Congress will feature public, plenary and keynote lectures, general symposia, poster presentations in English and Spanish. Also special seminars and credit courses for graduate students will be announced in future web pages.

More details and instructions for speakers and poster presentation will be announced later. For information or submission activities until the web page is ready, please email to: <u>aplanch@gmail.com</u>

LEGUME SHOTS OF THE YEAR





Cool coloured stipules (not bracts!) on young synflorescences of *Mimosa regina*.

> Photo by Leonardo Borges

Camptosema ellipticum Photo by Leonardo Borges





Eriosema glaziovii shining in Brazilian grasslands.

Photo by Leonardo Borges

An upside-down and strongly curled, asymmetric flower of *Canavalia mattogrossensis* from Brazil.


Photo by Leonardo Borges *Parryella* species in northern Arizona (US).

Photo by Matt Lavin

If anyone is planning systematic/phylogenetic work on *Errazurizia* or *Parryella*, please contact Martin Wojciechowski (Arizona State University): <u>mfwojciechowski@asu.edu</u> Thank you!

Errazurizia species in northern Arizona (US). Photo by









Phylloclades and red birdpollinated flower of *Daviesia epiphyllum*.

Photo by Ron Hotchkiss, taken at the Australian National Botanic Gardens.

Image downloaded from the Photo Collection of the Australian National Botanic Gardens <u>http://www.anbg.gov.au/photo</u>

See next page for more details on genus *Daviesia*.

Yellow and red ("egg and bacon") flowers of *Daviesia sarissa*.

Photo by Mike Crisp

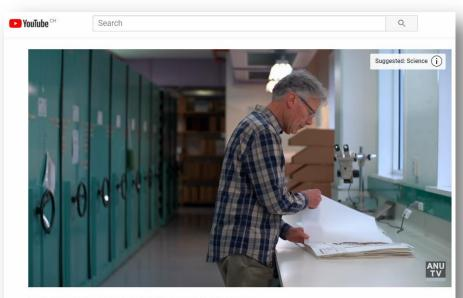
A LIFETIME WORK HAS BEEN PUBLISHED: THE MONOGRAPH OF *DAVIESIA* (MIRBELIEAE)

Communicated by Mike Crisp, Australian National University

I commenced work on this monograph in 1974, spent some time at Kew in 1981-2, doing some of my early work on *Daviesia*, but was only able to find time to complete it after retiring recently.

From the abstract: "Daviesia is a clade of scleromorphic shrubs that are endemic to Australia and its near offshore islands, where it is the largest genus of Fabaceae subfam. Faboideae, with 131 species recognised here. The genus is distributed throughout the continent and occurs in all major habitats except wetlands, rainforest and the alpine zone. This is the first monograph of the genus published since Bentham's in 1864, which included only 55 species. New taxa described herein are *D. divaricata* subsp. *lanulosa*, *D. filipes* subsp. *terminalis*, *D. subulata*, *D. schwarzenegger* and *D. scabrella*. New combinations with a change of rank are *D. aphylla*, *D. decurrens* subsp. *hamata* and *D. implexa*, while *D. devito* is raised from subspecies level and given a new epithet. [...]"

Phytotexes 300 (1): 001- http://www.maprens.com/ Copyright © 2017 Magnolia P	Monograph	15500 117963165 PHYTC 15500 117963163	
PH	IYTOTA	XA	
	300		
A monograph of Da	viesia (Mirbelicae, Fab	0ideae Fai	
MICHAEL D. CRISP	LINDY CAYZER ¹² , GREGORY 1 & LYN G. COOK ⁴	rat	aceae)
10	& LYN G. COOK	CHANDLER"	
Present Autoralian Capital	For Biology: The Antervalian National University		
Prosent address: Depa Exten, Northern Derritor Softwal of Pro-	v monogli, The Australian National University, Territory 2001, Natardian Email: mile original meal Firstware, 2001, Australia, Email: Australian Territory 2010, Australia, Email: Australian Internet of Australian Dural Systems and Territory 2010, Natardian Dural Dural Systems and Comparison for Natardian Dural Dural Systems and Comparison for Internet Systems, The University of Conventional Rev and 4072, Australian Dural Leonoldy and and and 4072, Australian Dural Leonoldy and and Systems and Systems and Systems and Systems and Systems and Systems and Systems a	on edu an onerch, GPO Bax 170 ottenend	
	*		
	Magnolia Press		
A	ackland, New Zealand		
Accepted by James Boatwrigh	tt: 31 Jan. 2017: published: 24 Mar. 2017 tion License http://www.ii		
Accepted by James Boatwrig Ucensed under a Creative Commons Attribu	tion Liceme http://creativecourt		1
	torverommons org lie	onses/by/3.0	1



Unlikely pair of plants named after stars of movie 'Twins'

Full reference: Crisp M.D., Cayzer L., Chandler G.T., Cook L.G. 2017. A monograph of *Daviesia* (Mirbelieae, Faboideae, Fabaceae). Phytotaxa 300: 1–308. The paper is freely available under Open Access: https://biotaxa.org/Phytotaxa/article/view/phytotaxa.300.1.1

Watch the video about this work:

<u>Unlikely pair of plants</u> <u>named after stars of movie</u> <u>'Twins'</u>

The video by the ANU Media Unit is an interview with Mike Crisp and focusses on the two cryptic species that the authors described and named after the actors Arnold Schwarzenegger and Danny deVito. The video also covers the monograph more generally.

THE MAJESTIC CANOPY-EMERGENT GENUS *DINIZIA* (LEGUMINOSAE: CAESALPINIOIDEAE), INCLUDING A NEW SPECIES ENDEMIC TO THE BRAZILIAN STATE OF ESPIRITO SANTO.

> Communicated by Gwil Lewis, Royal Botanic Gardens, Kew

Since its description, almost 100 years ago, the genus *Dinizia* has been treated as monospecific, comprising the single canopy-emergent species *Dinizia excelsa* Ducke which grows in non-flooded Amazonian forests of Guyana, Suriname and seven states of northern and central-western Brazil.

Dinizia jueirana-facao G. P. Lewis & G. S. Siqueira, which grows in a restricted area of semideciduous Atlantic rain forest in Espírito Santo state, Brazil, is described as a new species in the genus. The new species is also a canopy-emergent of impressive stature. [...]


Fossil leaves, inflorescences and fruit provide evidence for a Dinizia-like ancestor occurring in south-eastern North America during the Eocene. In contrast to *D. excelsa* where pollen is dispersed in tetrads, the pollen of D. jueirana-facao is shed in monads. *D. jueirana-facao* is considered critically endangered following IUCN conservation criteria, whereas *D. excelsa* is assessed to be of least concern.

Read the story in this Kew Science blog:

"Probably the worlds heaviest living organism described in 2017?"

Full reference: Lewis, G.P., Siqueira, G.S., Banks, H. & Bruneau, A. (2017). The majestic canopyemergent genus *Dinizia* (Leguminosae: Caesalpinioideae), including a new species endemic to the Brazilian state of Espirito Santo. Kew Bulletin 72: 48.

The paper is freely available under Open Access: https://link.springer.com/article/10.1007/s12225-017-9720-7



The impressive trunk of *Dinizia jueirana-facao*. Photo courtesy of Gwil Lewis

Drawing of *D. jueirana-facao* by Margaret Tebbs, from Fig. 3 of Lewis et al. (2017).



A CARTOON ABOUT THE HETEROCHROMATIC AND CYTOMOLECULAR DIVERSIFICATION IN THE CAESALPINIA GROUP


Communicated by Gustavo Souza, Universidade Federal de Pernambuco, Brazil

A cartoon tells the science story, in a fun way, of the recently published article (Van-Lume et al., 2017) in collaboration with Gwil Lewis (Royal Botanic Gardens, Kew). See the next page for the full-size version.

Drawings and original text (in Portuguese) are by Gustavo Souza, English translation and review by Simon Mayo and Gwil Lewis.

The pantropical Caesalpinia group comprises 27 genera and approximately 205 species. The neotropical species of the group are distributed in three main centers of diversity: the Andes, Mesoamerica (including Mexico, Central America, the southern USA and the Caribbean), and Northeastern Brazil. The study by Van-Lume and co-authors investigates patterns of phylogenetic, environmental and geographical variation in an attempt to explain the karyotypic diversity which occurs within the Caesalpinia group.

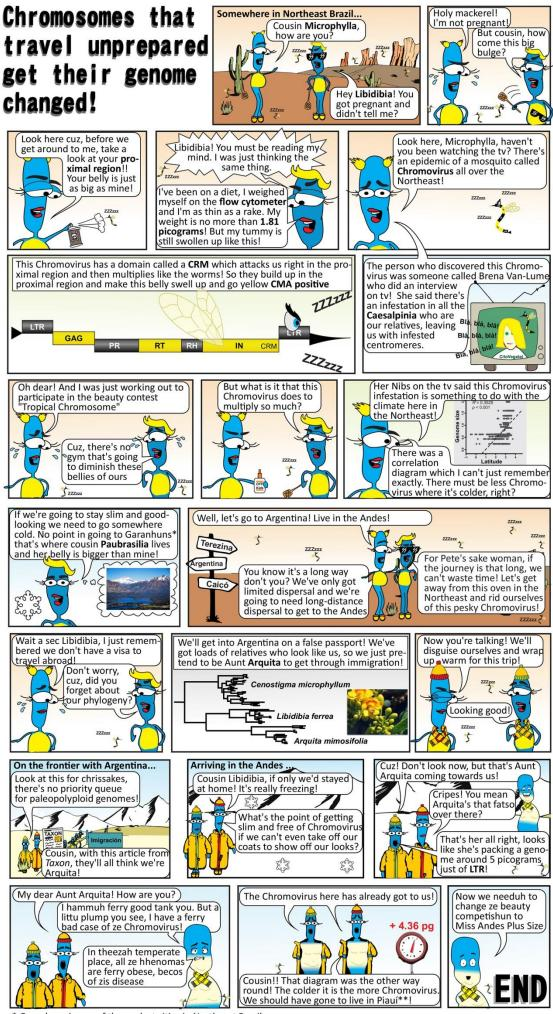
(Adapted from the abstract of Van-Lume et al.)



Full reference:

Van-Lume, B., Esposito, T., Diniz-Filho, J.A.F., Gagnon, E., Lewis, G.P. and Souza, G., 2017. Heterochromatic and cytomolecular diversification in the Caesalpinia group (Leguminosae): Relationships between phylogenetic and cytogeographical data. Perspectives in Plant Ecology, Evolution and Systematics 29: 51-63.

https://www.sciencedirect.com/science /article/pii/S1433831917300811



* Garanhuns is one of the coolest cities in Northeast Brazil;

**Piauí is a State of Northeast Brazil known for its high temperatures.



Adult (above) and larva (below) of a silver bug (Tingidae, Hemiptera) on *P. vulgaris* var. *aborigineus.* Photos courtesy of Fabiana S. Ojeda.

Full reference: Ojeda, F. S., Amela García, M. T., Hoc, P. S. 2017. Characterization of the arthropod attack to *Phaseolus vulgaris* var. *aborigineus* (Fabaceae). Lambert Academic Publishing, Saarbrücken, Germany, 72 pp. ISBN: 978-3-330-04254-4.

A BOOK ON THE CHARACTERIZATION OF THE ARTHROPOD ATTACK ON PHASEOLUS VULGARIS VAR. ABORIGINEUS

Communicated by Amela García Ojeda, Universidad de Buenos Aires, Argentina

The insects and other arthropods associated with *Phaseolus* vulgaris L. var. aborigineus (Burkart) Baudet, a native bean from Argentina and a potential source for improvement of cultivated varieties, were compared between different genetic lines. Seeds from distant latitudes and from wild, weedy and presumptive hybrid individuals were sown in two microsites of Buenos Aires University Campus. Arthropod presence and abundance as well as the amount of damage and possible physical defenses were registered during two culture seasons. All the accessions were attacked by 15 taxa of Insecta and 5 of Arachnida, including larvae and adults. Species richness varied among culture seasons. Although the indument density was significantly different between wild specimens from different latitudes and between culture sites for plants of a same provenance, this character did not constitute a mechanic obstacle against the recorded herbivores, as the amount of damage was high and similar in both provenance and in all the entities, irrespective of culture site or season. Neither the presumed hybrid nor the weedy form exhibited a better performance against arthropod attack than did the wild form.

LEGUMES HAVE THE GREATEST RESILIENCE IN ARGENTINA

Communicated by Ana María Planchuelo-Ravelo, Centro de Relevamiento y Evaluación de Recursos Agrícolas y Naturales, Córdoba, Argentina



A recently published multidisciplinary study by Planchuelo and Ravelo (2017) investigated the impact in central Argentina of rainfall and drought occurrences on the regeneration of vegetation in the Spring, considering as case studies 12 sub-shrub and herbaceous perennial species of ethnobotanical importance. Among these perennials there were two legumes: *Erythrostemon gilliesii* (Hook.) Klotzsch - (commonly called lagaña de perro, pichana, poinciana, goat beard, beard of old man; see image) and *Vachellia caven* (Molina) Seigler & Ebinger (commonly called aromito, churqui, espinillo, aromo, or caven). An analysis of environmental thermo-hydro-meteorological conditions in each month during 2008-2016 showed that, although the area was suffering severe droughts and forest fires, the two species had a greater resilience and a more rapid recovery in their ecological niche than other perennials species studied.

Full reference: Planchuelo, A.M. & Ravelo, A.C. 2017. Condiciones termo-hídricas y comportamiento de especies nativas en el Valle de Paravachasca, Córdoba, Argentina. RADA VIII: 43-57.

Compiled by Leonardo Borges, Universidade Federal de São Carlos, Brazil, and Brigitte Marazzi, editor BB Newsletter

A list with this year's publication citations of studies on legume systematics is here provided. We thank authors who sent us their references. Please accept our apologies if any citation is missing. This collection of studies and the publications highlighted above provide an elegant insight into another vibrant year of research in Systematics and Biology of Leguminosae.

- Abozeid, A., Liu, Y., Liu, J. and Tang, Z. 2017. Comparative Foliar Structure of *Vicia* L. Species from China. *Journal of Biosciences and Medicines*, 5(03): 170.
- Abozeid, A., Liu, Y., Liu, J. and Tang, Z. 2017. Taxonomic implication of embryo micromorphology in the genus *Vicia* L. (Fabaceae). *Plant Systematics and Evolution*: 1-10.
- Abozeid, A., Turki, Z., El-Shayeb, F. and Tang, Z. 2017. Embryo and seedling morphology of some *Trigonella* L. species (Fabaceae) and their taxonomic importance. *Flora*, 230: 57-65.
- Afkhami, M., D. Mahler, J. Burns, M. Weber, M. F. Wojciechowski, J. Sprent, and S. Y. Strauss. 2017. Symbioses with nitrogen-fixing bacteria: Nodulation and phylogenetic data across legume genera. *Ecology*, in press.
- Almerekova, S., Mukhitdinov, N. and Abugalieva, S. 2017. Phylogenetic study of the endemic species *Oxytropis almaatensis* (Fabaceae) based on nuclear ribosomal DNA ITS sequences. *BMC Plant Biology*, *17*(1): 173.
- Al-Tameme, H.J.M. 2017. Chemical profiles as chemotaxonomic tools for some species in Fabaceae in Iraq. Al-Qadisiyah Journal Of Pure Science, 20(1): 88-99.
- Amorim, T., Marazzi, B., Soares, A.A., Forni-Martins, E.R., Muniz, C.R. and Westerkamp, C. 2017. Ricochet pollination in Senna (Fabaceae)– petals deflect pollen jets and promote division of labour among flower organs. Plant Biology 19: 951–962.
- Aybeke, M. and Dane, F. 2017. *Onobrychis mehmetchiquii* (Fabaceae) sp. nov, a new species from European Turkey. *Phytotaxa*, 298(1): 96-100.
- Aziagba Bibian, O., Okeke, C.U., Ilodibia Chinyere, V., Ezeabara Chinelo, A. and Izundu Alexander, I. 2017. Comparative study on the epidermal features of seven varieties of *Vigna unguiculata* (L.) Walp cultivated in Anambra State South Eastern Nigeria. *Advances in Zoology and Botany*, 5(1): 4-9.
- Aziagba, B.O. and Okeke, C.U. 2017. Taxonomic Significance of Stem and Petiole Anatomy of Three White Varieties of Vigna Unguiculata. *American Journal of Life Science Researches*, 1(1).
- Babineau, M. and Bruneau, A. 2017. Phylogenetic and biogeographical history of the Afro-Madagascan genera *Delonix, Colvillea* and *Lemuropisum* (Fabaceae: Caesalpinioideae). *Botanical Journal of the Linnean Society, 184*(1): 59-78.
- Bagheri, A., Maassoumi, A.A., Rahiminejad, M.R., Brassac, J. and Blattner, F.R. 2017. Molecular phylogeny and divergence times of *Astragalus* section *Hymenostegis*: An analysis of a rapidly diversifying species group in Fabaceae. *Scientific Reports*, 7(1): 14033.
- Balan, A.P. and Predeep, S. 2017. A taxonomic revision of the genus Smithia Ait. (Fabaceae) in South India. TAIWANIA, 62(2): 175-204.
- Bell, S. and Driscoll, C. 2017. Acacia wollarensis (Fabaceae, Mimosoideae, Acacia sect. Botrycephalae), a distinctive new species endemic to the Hunter Valley of New South Wales, Australia. Telopea, 20:125-136.
- Borges, L.M., Simon, M.F. and Pirani, J.T. 2017. Less is more. Adjusting the taxonomy of the polytypic *Mimosa setosa* (Leguminosae, Mimosoid clade). Rodriguésia 68(2): 515-540.
- Brullo, C., Brullo, S., Cambria, S., El Mokni, R., El Aouni, M.H. and Del Galdo, G.G. 2017. A new species of *Bituminaria* (Fabaceae) from Tunisia. *Phytotaxa*, 297(3): 221-233.
- Cardoso, D., Harris, D.J., Wieringa, J.J., São-Mateus, W.M., Batalha-Filho, H., Torke, B.M., Prenner, G. and de Queiroz, L.P. 2017. A molecular-dated phylogeny and biogeography of the monotypic legume genus *Haplormosia*, a missing African branch of the otherwise American-Australian Brongniartieae clade. *Molecular phylogenetics and evolution*, 107:431-442.
- Castellanos, C., Steeves, R., Lewis, G.P. and Bruneau, A. 2017. A settled sub-family for the orphan tree: The phylogenetic position of the endemic Colombian genus *Orphanodendron* in the Leguminosae. *Brittonia*, *69*(1): 62-70.
- Celeste, S.M., Ortiz, A.M., Robledo, G.A., Valls, J.F.M. and Lavia, G.I. 2017. Genomic characterisation of *Arachis porphyrocalyx* (Valls & CE Simpson, 2005)(Leguminosae): multiple origin of *Arachis* species with x= 9. *Comparative Cytogenetics*, 11:29.
- Chantaranothai:, Mattapha, S. and Wangwasit, K. 2017. *Phanera larseniana* (Leguminosae: Cercidoideae), a new species from Thailand. *Phytotaxa*, 303(2): 187-193.
- Choi, I.S. and Choi, B.H. 2017. The distinct plastid genome structure of *Maackia fauriei* (Fabaceae: Papilionoideae) and its systematic implications for genistoids and tribe Sophoreae. *PloS one*, 12(4): e0173766.

(Cont.)

Clark, R.P., Mackinder, B.A. and Banks, H. 2017. *Cheniella* gen. nov.(Leguminosae: Cercidoideae) from southern China, Indochina and Malesia. *European Journal of Taxonomy*, (360).

- Contreras-Jiménez, J.L., Sotuyo, S., Calvillo-Canadell, L. & Lewis, G. P. (2017). *Erythrostemon sousanus* (Leguminosae: Caesalpinioideae), a new species from the Río Papagayo Basin in Guerrero, México. Phytotaxa 308 (2): 289–294.
- Cordeiro, J.M.P. and Felix, L.P. 2017. Intra-and interspecific karyotypic variations of the genus *Senna* Mill.(Fabaceae, Caesalpinioideae). *Acta Botanica Brasilica*, (AHEAD): 0-0.

Crisp, M.D., Cayzer, L., Chandler, G.T. and Cook, L.G. 2017. A monograph of *Daviesia* (Mirbelieae, Faboideae, Fabaceae). *Phytotaxa*, *300*(1): 1-308.

- da Silva, M.M.F., do Carmo Bastos, M.D.N. and Gurgel, E.S.C. 2017. O gênero *Macrolobium* Schreb.(Leguminosae) no estado do Amapá, Brasil. *Iheringia. Série Botânica.*, 72(2).
- de Azevedo, F.P. and de Souza Conceição, A. 2017. The genus Senna Mill.(Leguminosae: Caesalpinioideae) in the Serra Geral of Licínio de Almeida, Bahia, Brazil. Acta Scientiarum. Biological Sciences, 39(1): 95.
- De Barros, T.C., Marinho, C.R., Pedersoli, G.D., Paulino, J.V. and Teixeira, S.P. 2017. Beyond pollination: diversity of secretory structures during flower development in different legume lineages. *Acta Botanica Brasilica*, in press.
- De Barros, T.C., Pedersoli, G.D. and Teixeira, S.P. 2017. Anther glands in Mimosoideae (Leguminosae) are emergences with a conserved meristematic origin. *Flora-Morphology, Distribution, Functional Ecology of Plants, 226*:1-9.
- De Barros, T.C., Pedersoli, G.D., Paulino, J.V. and Teixeira, S.P. 2017. In the interface of caesalpinioids and mimosoids: Comparative floral development elucidates shared characters in *Dimorphandra mollis* and *Pentaclethra macroloba* (Leguminosae). *American Journal of Botany*, 104(2): 218-232.
- de Queiroz, L.P., São-Mateus, W., Delgado-Salinas, A., Torke, B.M., Lewis, G.P., Dorado, Ó., Ardley, J.K., Wojciechowski, M.F. and Cardoso, D. 2017. A molecular phylogeny reveals the Cuban enigmatic genus *Behaimia* as a new piece in the Brongniartieae puzzle of papilionoid legumes. *Molecular phylogenetics and evolution*, *109*:191-202.
- de Souza Borges, K.C.A., de Melo Dias, S., Galvão, E., Mendonça, R.C.C.L., Leandro, A.S., de Souza, S.R. and da Madeira, L.D.B. 2017. DNA extraction and anatomic characterization in dried heartwood from Fabaceae species. *Wood research*, *62*(1): 13-26.
- Demenou, B.B. and Hardy, O.J. 2017. Development, characterization, and cross-amplification of microsatellite markers in the understudied African genus Anthonotha (Fabaceae). Applications in plant sciences, 5(1): 1600120.
- Doménech-Carbó, A., Ibars, A.M., Prieto-Mossi, J., Estrelles, E., Doménech-Carbó, M.T., Ortiz-Miranda, A.S., Martini, M. and Lee, Y. 2017. Access to phylogeny from voltametric fingerprints of seeds: the *Asparagus* case. *Electroanalysis*, *29*(2): 643-650.
- dos Santos, J.M.F., Alves:A.C., Silva, V.C., Rhem, M.F.K., James, E.K. and Gross, E. 2017. Diverse genotypes of Bradyrhizobium nodulate herbaceous *Chamaecrista* Moench(Fabaceae, Caesalpinioideae) species in Brazil. *Systematic and applied microbiology*, 40(2): 69-79.
- Ebinger, J.E. 2017. A New Senegalia (S. seigleri, Fabaceae: Mimosoideae) from Bahia, Brazil. Phytologia, 99: 126-129.
- Eriksson, J.S., Blanco-Pastor, J.L., Sousa, F., Bertrand, Y.J.K. and Pfeil, B.E. 2017. A cryptic species produced by autopolyploidy and subsequent introgression involving *Medicago prostrata* (Fabaceae). *Molecular phylogenetics and evolution*, 107: 367-381.
- Estrella, M., Forest, F., Wieringa, J.J., Fougère-Danezan, M. and Bruneau, A. 2017. Insights on the evolutionary origin of Detarioideae, a clade of ecologically dominant tropical African trees. *New Phytologist*, 214(4): 1722-1735.
- Fabbroni, M, Flores, C.B. & Planchuelo, A.M. 2017. Usos etnobotánicos de Leguminosas de los Valles Calchaquíes de Salta. Ethnobotanical uses of legumes from the Calchaquíes valleys of Salta. *Bol. Soc. Argent. Bot.* 52 (Supl.): 166.
- Fabbroni, M., Novara, L.J. & Planchuelo, A.M. 2017. ¿Cuál es el estado nomenclatural de las especies argentinas del género Acacia?: un problema a resolver. What is the nomenclatural status of the argentine species of the genus Acacia? A problem to be solved. Bol. Soc. Argent. Bot. 52 (Supl.): 385.
- Farruggia, F. T., M. Lavin, and M. F. Wojciechowski. 2017. Phylogenetic systematics and biogeography of the pantropical genus Sesbania Adanson (Leguminosae). Systematic Botany, in press.
- Fávero, A.P., Peñaloza, A.P.S., Lopes, C.R. and Valls, J.F.M. 2017. Morphological, cytogenetic, and molecular characterization of *Arachis* kuhlmannii Krapov. & WC Greg.(Leguminosae). *Genetics and molecular research: GMR 16*(3).
- Fortuna-Perez, A.P., Da Silva, M.J., Candido, E.S., De Vargas, W., Monteiro, T.C.E. and Vatanparast, M. 2017. *Eriosema elegans* (Leguminosae, Papilionoideae): A new species from the Highlands of Goiás State, Brazil. *Phytotaxa*, 296(1): 81-87.
- Gholami, A., Subramaniam, S., Geeta, R. and Pandey, A.K. 2017. Molecular systematics of Indian *Alysicarpus* (Fabaceae) based on analyses of nuclear ribosomal DNA sequences. *Journal of Genetics*, *96*(2): 353-363.
- González-Vázquez, R., Ramírez-Arriaga, E., Martínez-Hernández, E., Jiménez-García, L.F., Agredano-Moreno, L.T. and Delgado-Salinas, A. 2017. A palynological study and molecular analysis of the *Desmodium procumbens* group (Leguminosae-Papilionoideae) in Mexico. *Grana* 56(3): 174-186.

(Cont.)

- Güneş, F. and Meriç, Ç. 2017. Morphological, anatomical and karyological investigations of the Turkish endemic species *Lathyrus* woronowii Bornm. (Fabaceae). Acta Botanica Croatica, 76(2): 132-137.
- Hernández, H.M. and Gómez-Hinostrosa, C. 2017. *Calliandra mayana* (Leguminosae, Mimosoideae), a new narrowly endemic species from Campeche, Mexico. *Phytotaxa*, 307(4): 278-284.
- Jabbour, F., Gaudeul, M., Lambourdière, J., Ramstein, G., Hassanin, A., Labat, J.N. and Sarthou, C. 2018. Phylogeny, biogeography and character evolution in the tribe Desmodieae (Fabaceae: Papilionoideae), with special emphasis on the New Caledonian endemic genera. *Molecular Phylogenetics and Evolution*, *118*:108-121.
- Jia, L.B., Huang, Y.J., Sun, H., Su, T., Huang, J. and Zhou, Z.K. 2017. First fossil of *Pterolobium* (Leguminosae) from the Middle Miocene Yunnan, South China. *Review of Palaeobotany and Palynology*, 242:21-32.
- Jones, I. M., Koptur, S. and von Wettberg, E. J. 2017. The use of extrafloral nectar in pest management: overcoming context dependence. *Journal of Applied Ecology* 54: 489–499.
- Jones, I. M., S. Koptur, H. R. Gallegos, J. P. Tardanico, P. A. Trainer, and J. Peña. 2017. Changing light conditions in pine rockland habitats affect the intensity and outcome of ant/plant interactions. *Biotropica* 49:83-91.
- Jones, I., S. Koptur, and J.E. Peña. 2017. Exploring whether and how ants affect reproductive fitness in *Senna mexicana* var. *chapmanii*. *Florida Entomologist* 100(3): 539-545.
- Kabongo, R.M., Iheanacho, H.E., Magee, A.R., Van der Bank, M. and Boatwright, J.S. 2017. Systematics and diversification of the genus *Tephrosia* and allies (Millettieae, Fabaceae). *South African Journal of Botany*, 109:341.
- Keller, J., J. Imperial, T. Ruiz-Argüeso, K. Privet, O. Lima, S. Michon-Coudouel, M. Biget, A. Salmon, A. Aïnouche, and F. Cabello-Hurtado. 2018. RNA sequencing and analysis of three *Lupinus* nodulomes provide new insights into specific host-symbiont relationships with compatible and incompatible *Bradyrhizobium* strains. *Plant Science* 266: 102-116.
- Keller, J., M. Rousseau-Gueutin, G. E. Martin, J. Morice, J. Boutte, E. Coissac, M. Ourari, M. L. Ainouche, A. Salmon, F. Cabello-Hurtado, A. Aïnouche. 2017. The evolutionary fate of the chloroplast and nuclear rps16 genes as revealed through the sequencing and comparative analyses of four novel legume chloroplast genomes from *Lupinus*. DNA Research, Oxford University Press (OUP) 24 (4): 343-358.
- Kodela, G. and Wilson, G. 2017. Lectotypification of Mimosa pubescens Vent. (Fabaceae, Mimosoideae). Telopea 20:29-33.
- Koptur, S. Ian M. Jones, Hong Liu, and Cecilia Diaz-Castelazo. 2017. Playing the system: the impacts of invasive ants and plants on facultative ant-plant interactions. Chapter 12 in Paulo Oliveira and S. Koptur (eds.) Ant-Plant Interactions - Impacts of Humans on Terrestrial Ecosystems. Cambridge University Press.
- Kottaimuthu, R. and Vasudevan, N. 2017. A new species of *Derris* Lour. (Fabaceae: Papilionoideae) from Tamil Nadu, India. Webbia, 72(1): 97-100.
- Krachai, 2017. Pollen morphology of *Cassia* sl (Leguminosae) and its taxonomic implications. *Asia-Pacific Journal of Science and Technology* 14(1): 16-25.
- Krishnaraj, M.V.N. and Mohanan, N.N. 2017. Three lectotypifications in Tephrosia Pers. (Fabaceae). Phytotaxa, 319(2): 197-199.
- Lewis, G.P., Siqueira, G.S., Banks, H. & Bruneau, A. (2017). The majestic canopy-emergent genus *Dinizia* (Leguminosae: Caesalpinioideae), including a new species endemic to the Brazilian state of Espirito Santo. Kew Bulletin 72: 48. Published online: 06 October 2017. DOI 10.1007/S12225-017-9720-7.
- Li, B., Xie, S., Zhang, S., Chen, T. and Shao, Y. 2017. Late Miocene Pods and Leaves of *Albizia* (Leguminosae: Mimosoideae) from Yunnan, SW China and Their Phytogeographic Implications. *Acta Geologica Sinica (English Edition)*, *91*(4): 1190-1199.
- Liu:L., Wen, J., Duan, L., Arslan, E., Ertuğrul, K. and Chang, Z.Y. 2017. *Hedysarum* L. (Fabaceae: Hedysareae) is not monophyletic– evidence from phylogenetic analyses based on five nuclear and five plastid sequences. *PloS one*, 12(1): e0170596.
- LPWG 2017. A new subfamily classification of the Leguminosae based on a taxonomically comprehensive phylogeny. *Taxon, 66*(1): 44-77.
- Luan, N.Q. 2017. Chemical investigation of Cassia grandis L.f. (Fabaceae) in Mekong Delta (Doctoral dissertation, University of Science and Technology).
- Ma, F.J., Liu, S., Sun, B.N., Yan, D.F., Dong, J.L., Zhang, F.T. and Wang, Q.J. 2017. Legume fruits from the Oligocene Ningming Formation of Guangxi, China, and their biogeographical and palaeoclimatic implications. *Review of Palaeobotany and Palynology*.
- Maassoumi, A., Osaloo, S.K. and Sotoodeh, A., A new infrageneric grouping of *Astragalus* (Fabaceae). *Iranian Journal of Botany* 22(2): 88-100.
- Mendes, T.P., Souza, A.O.D. and Silva, M.J.D. 2017. A new species hidden in the lowlands of Tocantins, Brazil: *Chamaecrista tocantinensis* (Fabaceae). *Systematic Botany*, *42*(2): 326-337.

(Cont.)

- Mensous, M., Van de Paer, C., Manzi, S., Bouchez, O., Baâli-Cherif, D. and Besnard, G. 2017. Diversity and evolution of plastomes in Saharan mimosoids: potential use for phylogenetic and population genetic studies. *Tree Genetics & Genomes*, 13(2): 48.
- Moghaddam, M., Kazempour Osaloo, S., Hosseiny, H. and Azimi, F. 2017. Phylogeny and divergence times of the Coluteoid clade with special reference to *Colutea* (Fabaceae) inferred from nrDNA ITS and two cpDNAs, matK and rpl 32-trn L (UAG) sequences data. *Plant Biosystems-An International Journal Dealing with all Aspects of Plant Biology*, *151*(6): 1082-1093.
- Murphy, B., Estrella, M. de la, Schley, R., Forest, F. and Klitgård, B. 2018. On the monophyly of Macrolobium Schreb., an ecologically diverse neotropical tree genus (Fabaceae-Detarioideae). International Journal of Plant Sciences 179(1): 75-86.
- Mustafa, E.M.A., Al-Kamali, H.H. and Habeeballa, R.S. 2017. Taxonomic characters of some Sudanese Acacia taxa based on seed morphology. European Journal of Advanced Research in Biological and Life Sciences Vol, 5(1).
- Nemoto, T., Ohashi, H. & Wu, T.-L. 2016. Anatomy and development of leaves in *Chamaecrista mimosoides* and *C. nomame* (*Leguminosae-Caesalpinioideae*). *J. Jpn. Bot.* 91(suppl.): 201–216.
- Ninkaew, S., Pornpongrungrueng:, Balslev, H. and Chantaranothai:, 2017. Seed morphology of nineteen *Crotalaria* L.(Fabaceae) species in Thailand. *Thai Forest Bulletin (Botany)*, 45(1): 47-57.
- Ohashi, H. and Ohashi, K. 2016. A taxonomic revision of *Amphicarpaea* (*Leguminosae*) including a pollen morphological comparison with *Shuteria*. J. Jpn. Bot. 91(suppl.): 231–249.
- Ohashi, H., Ohashi, K. & Adema, F.A.C. B. 2017. Lectotype of *Phyllodium elegans* var. *javanicum* (Leguminosae/Fabaceae Tribe Desmodieae). J. Jpn. Bot. 92(4): 165–167.
- Ohashi, H., Ohashi, K., Nagasaki A., Nata, K. & Nochi, A. 2017. Taxonomic status of *Shuteria involucrata* and *S. vestita* (Leguminosae subfam. Papilionoideae Tribe Phaseoleae). *J. Jpn. Bot.* 92(4): 214–224.
- Ohashi, K., Nata, K. & Ohashi, H. 2017. Harashuteria, a new genus of Leguminosae (Fabaceae) Subfam. Papilionoideae Tribe Phaseoleae. J. Jpn. Bot. 92(1): 34–43.
- Ohashi, K., Nemoto, T., Nata, K. & Ohashi, H. 2017. Pollen morphology of the genus *Desmodiastrum* (Leguminosae subfam. Papilionoideae tribe Desmodieae). J. Jpn. Bot. 92(5): 283–293.
- Ojeda, D.I., Jaén-Molina, R., Santos-Guerra, A., Caujape-Castells, J. and Cronk, Q. 2017. Temporal, but not spatial, changes in expression patterns of petal identity genes are associated with loss of papillate conical cells and the shift to bird pollination in Macaronesian *Lotus* (Leguminosae). *Plant Biology*, *19*(3): 420-427.
- Oliveira, L.C., Rodrigues, D.P. and Hopkins, M.J.G., Comparação de seis protocolos de extração de DNApara análises moleculares em espécies de Fabaceae. Scientia Amazonia, v. 6, n.3, 38-45
- Palermo, F.H., Teixeira, S.D.P., Mansano, V.D.F., Leite, V.G. and Rodrigues, T.M. 2017. Secretory spaces in species of the clade Dipterygeae (Leguminosae, Papilionoideae). Acta Botanica Brasilica 31(3): 374-381.
- Paulino J.V., Mansano V.F., Prenner G., Teixeira S.P. 2017. High developmental lability in the perianth of *Inga* (Fabales, Fabaceae): a Neotropical woody rosid genus with gamopetalous corolla. Botanical Journal of the Linnaean Society 183: 146–161.
- Pérez-Martín, L., Bustamante-Rangel, M. and Delgado-Zamarreño, M.M. 2017. Classification of Lentils, Chickpeas and Beans based on their Isoflavone content. *Food Analytical Methods*, 10(5): 1191-1201.
- Pinto, R.B., de Freitas Mansano, V., Torke, B.M. and de Azevedo Tozzi, A.M.G. 2017. On the "Cangaço" route: a new species of *Hymenaea* (Leguminosae) from the Brazilian Caatinga. *Kew Bulletin*, 72(3): 42.
- Pinto, R.B., Mansano, V.D.F., Sartori, Â.L.B. and Tozzi, A.M.G.D.A. 2017. Revisiting the taxonomic diversity of *Guibourtia* in the Neotropics (Leguminosae, Detarioideae). *Phytotaxa*, 327(2): 130-140.
- Pireda, S., de Castro Miguel, E., Xavier, V. and Cunha, M.D. 2017. Morpho-anatomical and ultrastructural analysis of extrafloral nectaries in *Inga edulis* (Vell.) Mart.(Leguminosae). *Nordic Journal of Botany*.
- Prenner G., Cardoso D. 2017. Floral development in *Goniorrhachis marginata* reveals new insights into the evolution of the florally diverse Detarioid legumes. (Leguminosae: Caesalpinioideae). Annals of Botany 119: 417–432.
- Quintanilla, J.Á.V. 2017. La identidad de Senegalia saltilloensis (Fabaceae). Acta Botanica Mexicana, (122).
- Rendon-Anaya, M., Herrera-Estrella, A., Gepts, and Delgado-Salinas, A. 2017. A new species of *Phaseolus* (Leguminosae, Papilionoideae) sister to *Phaseolus vulgaris*, the common bean. *Phytotaxa*, 313(3): 259-266.
- Robbiati, F.O., Amarilla, L.D., Anton, A.M. and Fortunato, R.H. 2017. Phenotypic variation in arid and semi-arid zones of southern South America: the case of *Senna* series *Aphyllae* (Fabaceae, Caesalpinioideae). *Botanical Journal of the Linnean Society* 183: 454-473.
- Robbiati, F.O., Anton, A., Marazzi, B., Vásquez-Cruz, M. and Fortunato, R.H. 2017. The evolutionary history of *Senna* ser. *Aphyllae* (Leguminosae–Caesalpinioideae), an endemic clade of southern South America. *Plant Systematics and Evolution* 303: 1351-1366.

(Cont.)

- Rockinger, A., Flores, A.S. and Renner, S.S. 2017. Clock-dated phylogeny for 48% of the 700 species of *Crotalaria* (Fabaceae– Papilionoideae) resolves sections worldwide and implies conserved flower and leaf traits throughout its pantropical range. *BMC* evolutionary biology, 17(1): 61.
- Rodríguez-Reyes, O., Gasson:, Falcon-Lang, H.J. and Collinson, M.E. 2017. Fossil legume woods of the *Prioria*-clade (subfamily Detarioideae) from the lower Miocene (early to mid-Burdigalian) part of the Cucaracha Formation of Panama (Central America) and their systematic and palaeoecological implications. *Review of Palaeobotany and Palynology*, 246:44-61.
- Sartori, Â.L.B., Neves, I.M., Seleme, E.P. And Mansano, V.D.F. 2017. A taxonomic revision of the South American genus *Discolobium* (Leguminosae, Papilionoideae). *Phytotaxa*, 308(1): 1-19.
- Seigler, D.S., Ebinger, J.E., Riggins, C.W., Terra, V. and Miller, J.T. 2017. *Parasenegalia* and *Pseudosenegalia* (Fabaceae): New Genera of the Mimosoideae. *Novon: A Journal for Botanical Nomenclature*, 25(2): 180-205.
- Seisdedos, L. & Planchuelo, A.M. 2017. Características foliares de cinco especies de Lupinus nativas de los valles interandinos. Morphological characteristics of five species of Lupinus natives in the Inter-Andenean valleys. Bol. Soc. Argent. Bot. 52 (Supl.): 30.
- Shavvon, R.S., Osaloo, S.K., Maassoumii, A.A., Moharrek, F., Erkul, S.K., Lemmon, A.R., Lemmon, E.M., Michalak, I., Muellner-Riehl, A.N. and Favre, A. 2017. Increasing phylogenetic support for explosively radiating taxa: The promise of high-throughput sequencing for Oxytropis (Fabaceae). Journal of Systematics and Evolution.
- Shepherd, L.D., Lange: J., Perrie, L.R. and Heenan: B. 2017. Chloroplast phylogeography of New Zealand *Sophora* trees (Fabaceae): extensive hybridization and widespread Last Glacial Maximum survival. *Journal of Biogeography*.
- Shi, W., Liu:L., Duan, L., Pan, B.R. and Su, Z.H. 2017. Evolutionary response to the Qinghai-Tibetan Plateau uplift: Phylogeny and biogeography of *Ammopiptanthus* and tribe Thermopsideae (Fabaceae) (No. e2757v1). *PeerJ Preprints*.
- Silva, M.D.S., Coutinho, Í.A.C., Araújo, M.N. and Meira, R.M.S.A. 2017. Morphoanatomy of nectaries of *Chamaecrista* (L.) Moench sections *Chamaecrista, Caliciopsis* and *Xerocalyx* (Leguminosae: Caesalpinioideae). *Acta Botanica Brasilica*, *31*(3): 445-458.
- Silva, M.J.D. and Tozzi, A.M.G.D.A. 2017. A new species of *Muellera* (Leguminosae, Papilionoideae, Millettieae) with a revised identification key to the genus in Venezuela. *Rodriguésia*, *68*(4): 1257-1262.
- Sotuyo, S., Contreras, J.L., Gagnon, E. and Lewis, G.P. 2017. A synopsis of *Coulteria* (Leguminosae), including new names and synonyms. *Phytotaxa*, 291(1): 33-42.
- Sotuyo, S., Contreras-Jiménez, J.L. & Lewis, G.P. (2017). A new species of *Erythrostemon* (Leguminosae, Caesalpinioideae) from the western Río Balsas Depression, Mexico. PhytoKeys 76: 31–38.
- Souza, A.O.D., Silva, M.J.D. and Dantas, M.M. 2017. The genera Apuleia, Dimorphandra, Tachigali (Caesalpinioideae), Bauhinia, Schnella (Cercidoideae), Copaifera, Hymenaea and Peltogyne (Detarioideae)(Leguminosae) in the Serra Dourada State Park, Goiás, Brazil. Rodriguésia, 68(4): 1273-1286.
- Souza-Lima, E.S.D., Sinani, T.R., Pott, A. and Sartori, Â.L.B. 2017. Mimosoideae (Leguminosae) in the Brazilian Chaco of Porto Murtinho, Mato Grosso do Sul. *Rodriguésia*, 68(1): 263-290.
- Sprent, J.I., Ardley, J. and James, E.K. 2017. Biogeography of nodulated legumes and their nitrogen-fixing symbionts. New Phytologist.
- Sprent, JI Ardley J, James EK 2017 Commissoned Tansley Review: Biogeography of nodulated legumes and their nitrogen-fixing symbionts. *New Phytologist* 215:40-57.
- Tao, X., Ma, L., Zhang, Z., Liu, W. and Liu, Z. 2017. Characterization of the complete chloroplast genome of alfalfa (*Medicago sativa*)(Leguminosae). *Gene Reports*, 6:67-73.
- Terra, V., Garcia, F.C., Queiroz, L.P.D., Bank, M.V.D. and Miller, J.T. 2017. Phylogenetic relationships in *Senegalia* (Leguminosae-Mimosoideae) emphasizing the South American lineages. *Systematic Botany*, *42*(3): 458-464.
- Van-Lume, B., Esposito, T., Diniz-Filho, J.A.F., Gagnon, E., Lewis, G.P. and Souza, G. 2017. Heterochromatic and cytomolecular diversification in the Caesalpinia group (Leguminosae): Relationships between phylogenetic and cytogeographical data. *Perspectives in Plant Ecology, Evolution and Systematics* 29: 51 – 63. <u>https://doi.org/10.1016/j.ppees.2017.11.004</u> Available online 13 November 2017.
- Vergílio:C. and Marcati, C.R. 2017. Adaptive and diagnostic significance of the bark of *Stryphnodendron polyphyllum* (Leguminosae) from the Cerrado. *Australian Journal of Botany*, *65*(2): 157-171.
- Vincent, M.A. and K. Butterworth. 2017. *Trifolium hatschbachii* (Leguminosae, Papilionoideae), a new species from Argentina, Brazil, and Paraguay. *Phytologia* 99(2): 111-115.
- Wallace, L.E., Wheeler, G.L., McGlaughlin, M.E., Bresowar, G. and Helenurm, K. 2017. Phylogeography and genetic structure of endemic Acmispon argophyllus and A. dendroideus (Fabaceae) across the California Channel Islands. American Journal of Botany, 104(5): 743-756.

(Cont.)

Wang, Y., Xie, H., Yang, Y., Huang, Y., Wang, J. and Tan, F. 2017. Chloroplast and mitochondrial microsatellites for *Millettia pinnata* (Fabaceae) and cross-amplification in related species. *Applications in plant sciences*, *5*(5): 1700034.

- Wariss, H.M., Yi, T.S., Wang, H. and Zhang, R. 2017. The chloroplast genome of a rare and endangered species Salweenia bouffordiana (Leguminosae) in China. Conservation Genetics Resources:1-3.
- Warwick, N.W., Hailey, L., Clarke, K.L. and Gasson, E. 2017. Climate trends in the wood anatomy of *Acacia* sensu stricto (Leguminosae: Mimosoideae). *Annals of Botany*, *119*(8): 1249-1266.
- Wong, M.M., Vaillancourt, R.E., Freeman, J.S., Hudson, C.J., Bakker, F.T., Cannon, C.H. and Ratnam, W. 2017. Novel insights into karyotype evolution and whole genome duplications in legumes. *bioRxiv*:099044.
- Woods, M. and Orcutt, J., The genus Medicago (Fabaceae) in Alabama. Phytoneuron 2017-52: 1-17
- Wu, Y., Zhang, R., Staton, M., Schlarbaum, S.E., Coggeshall, M.V., Romero-Severson, J., Carlson, J.E., Liang, H., Xu, Y., Drautz-Moses, D.I. and Schuster, S.C. 2017. Development of genic and genomic microsatellites in *Gleditsia triacanthos* L.(Fabaceae) using Illumina sequencing. *Annals of Forest Research*.
- Xu, B., Zeng, X.M., Gao, X.F., Jin, D.P. and Zhang, L.B. 2017. ITS non-concerted evolution and rampant hybridization in the legume genus *Lespedeza* (Fabaceae). *Scientific reports*, 7. Article number: 40057.
- Yousefi, S., Saeidi, H., Maroofi, H., Assadi, M. and Ghaderi, H. 2017. *Trifolium kurdistanicum* (Trifolieae, Fabaceae), a new species of *Trifolium* sect. *Trifolium* from Iran. *Phytotaxa*, 297(2): 216-220.
- Zareh, M., Faried, A. and Farghaly, N. 2017. Micromorphological studies on the genus *Lotus* L. (Fabaceae: Loteae) from Egypt. *Turkish Journal of Botany* 41(3).
- Zimmerman, E., Herendeen:S., Lewis, G.P. and Bruneau, A. 2017. Floral evolution and phylogeny of the Dialioideae, a diverse subfamily of tropical legumes. *American Journal of Botany 104*(7): 1019-1041.
- Zimmers, M. C., M. Thomas, L. Yang, A. Bombarely, M. M. Mancuso, M. F. Wojciechowski, and J. F. Smith. 2017. Species boundaries in the *Astragalus cusickii* complex delimited using molecular phylogenetic techniques. *Molecular Phylogenetics and Evolution* 114: 93-110.